

Date: 07/11/2022

Qty. | Description

1 Hydro MPC-E 3 CRIE 15-4



Note! Product picture may differ from actual product

Product No.: 99257346

Pressure booster system supplied as compact assembly according to DIN standard 1988/T5.

All pumps are speed-controlled.

From 0.37 to 11 kW, the booster system is equipped with CR, CRE, CRI, CRIE pumps with electronically commutated permanent-magnet motors with extremely high efficiency. The total efficiency of the motor including the frequency converter applies to IE5 level in IEC60034-31.

From 15 to 22 kW, the booster system is equipped with CR, CRE, CRI, CRIE pumps with motors with integrated frequency control. The total efficiency of the motor including the frequency converter is better than the IE3 level in IEC60034-31, even though this standard only applies to the motor.

- * Hydro MPC-E maintains a constant pressure through continuous adjustment of the speed of the pumps.
- * The system performance is adapted to the demand through cutting in/out the required number of pumps and through parallel control of the pumps in operation.
- * Pump changeover is automatic and depends on load, time and fault.

The system consists of these parts:

:vertical, multistage, centrifugal pumps, type CRIE 15-4

Pump parts in contact with the pumped liquid are made of stainless steel EN DIN 1.4301

Pump bases and heads are of either cast iron/stainless steel (CRI) or cast iron EN-GJS-500-7 (CR), depending on pump type; other vital parts are made of stainless steel EN DIN 1.4301

The pumps are equipped with a service-friendly cartridge shaft seal, HQQE (SiC/SiC/EPDM)

- * Two stainless steel manifolds to EN DIN 1.4571
- * Stainless steel base frame to EN DIN 1.4301 up to CR 90; above CR 90 the pumps are placed on a galvanized I-Beam frame
- * One non-return valve (POM) and two isolating valves for each pump
- * Non-return valves are certified according to DVGW, isolating valves according to DIN and DVGW
- * Adapter with isolating valve for connection of diaphragm tank
- Pressure gauge and pressure transmitter (analog output 4-20 mA)
- * Control MPC in a steel cabinet, IP54, including main switch, all required fuses, motor protection, switching equipment and microprocessor-controlled CU 352.

Dry-running protection and diaphragm tank are available according to the list of accessories.

Pump operation is controlled by Control MPC with the following functions:

Intelligent multipump controller, CU 352.

Constant-pressure control through continuously variable adjustment of the speed of each individual pump.

PID controller with adjustable PI parameters (Kp + Ti).

Constant pressure at setpoint, independent of inlet pressure.

Soft pressure build-up (To prevent water hammer during startup).

On/off operation at low flow.

Automatic cascade control of pumps for optimum efficiency.

Selection of min. time between start/stop, automatic pump changeover and pump



Date: 07/11/2022

Qty. | Description

1

Automatic pump test function to prevent idle pumps from seizing up.

Possibility of standby pump allocation.

Possibility of backup sensor (redundant primary sensor).

Secondary sensor (Possible to switch to another sensor/setpoint).

Multi-sensor (up to 6 sensors to influence the setpoint).

Manual operation.

Possibility of external setpoint influence.

Log function. Setpoint ramp.

Possibility of digital remote-control functions:

System on/off.

Max., min. or user-defined duty. Up to 6 alternative setpoints.

Digital inputs and outputs can be configured individually.

Pump and system monitoring functions:

Minimum and maximum limits of current value.

Inlet pressure.

Non-return valve monitoring.

Motor protection.

Sensors and cables monitored for malfunction. Alarm log with the previous 24 warnings/alarms.

Display and indication functions:

Colour screen display.

Green indicator light for operating indications and red indicator light for fault

indications

Potential-free changeover contacts for operation and fault.

Grundfos bus communication.

It is possible to add CIM communication modules for communicating with Scada/BMS.

Pumps, piping, cabling complete as well as Control MPC are mounted on the base frame.

The booster system has been preset and tested.

There are options to upgrade the pressure

boosting system.

Flow media: Water

Allowed liquid temp.: $5 \, ^{\circ}\text{C} ... \, 60 \, ^{\circ}\text{C}$ System pressure max.: $16 \, \text{bar}$ Flow (Plant): $85.2 \, \text{m}^3\text{/h}$

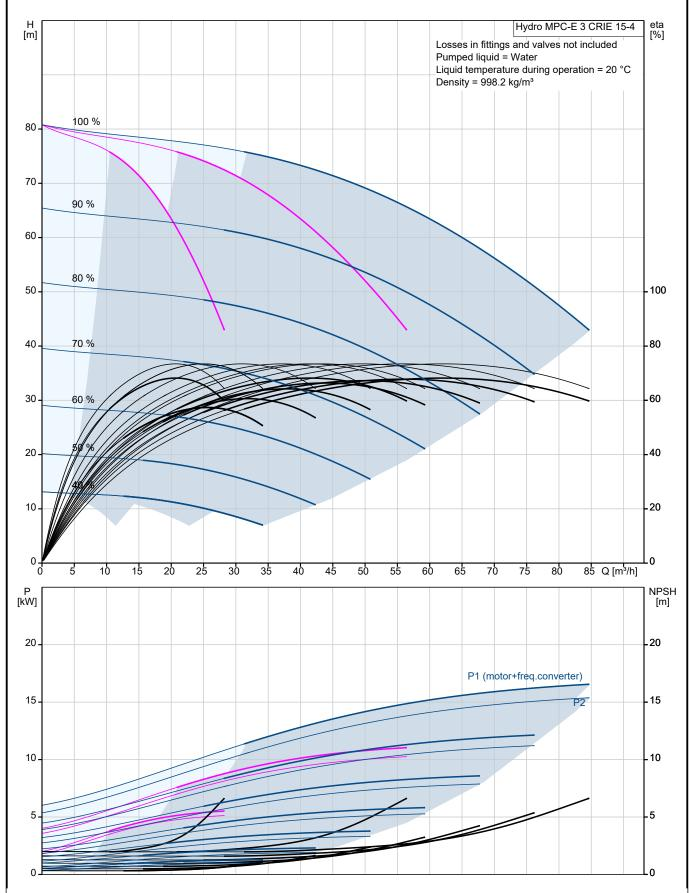
Flow without one stand-by pump acc. DIN 1988/T5: 60 m³/h

Nom. current of plant: 33.6 A
Nominal power: 5.5 kW
Net weight: 341 kg



Date: 07/11/2022

99257346 Hydro MPC-E 3 CRIE 15-4

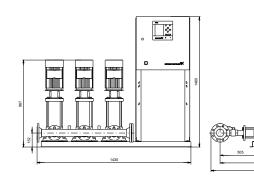


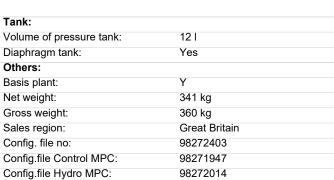


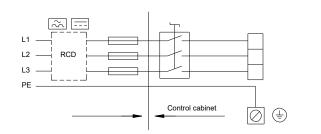
Date: 07/11/2022

Description	Value
General information:	
Product name:	Hydro MPC-E 3 CRIE 15-4
Product No:	99257346
EAN number:	5713826106065
Technical:	
Rated flow:	61.5 m³/h
Max flow:	85.2 m³/h
Max flow system:	60 m³/h
Rated head:	64.5 m
Head max:	81.8 m
Main pump name:	CRIE 15-4
Main pump No:	99071548
Number of pumps:	3
Non-ret. valve:	at discharge side
Materials:	
Manifolds:	EN/DIN 1.4571/ AISI 316 Ti
Installation:	
Range of ambient temperature:	5 40 °C
Maximum operating pressure:	16 bar
Manifold inlet:	DN100
Manifold outlet:	DN100
Pressure rating:	PN 16
Earth connection:	N, PE
System design:	A
Liquid:	
Pumped liquid:	Water
Liquid temperature range:	5 60 °C
Selected liquid temperature:	20 °C
Density:	998.2 kg/m³
Electrical data:	
Power (P2) main pump:	5.5 kW
Mains frequency:	50 / 60 Hz
Rated voltage:	3 x 380-415 V
Rated current of system:	33.6 A
Start. method:	electronically
Enclosure class (IEC 34-5):	IP54
Radio interference supression:	EMC DIRECTIVE(2014/30/EU)
Number of phases of main pump:	3
Controls:	
Control type:	Е
Dry running protection, mechanical:	PRESSURE SENSOR 0-4 BAR
Tank:	
Volume of pressure tank:	12 l
Diaphraam tank:	Voc

H [m]					ŀ	lydro Mi	PC-E 3 (CRIE 15-4	eta [%]
[""]			Loss	ses in fit	tings a	nd valve	s not inc	luded	1
							peration	n = 20 °C	
	100 %		Den	Liquid temperature during operation = 20 °C Density = 998.2 kg/m³					
80 -									1
			_						
70		. `	1						
′°Т	90 %								
_	00 /0								
60		A		\					
		// /							
	80 %	//							
50 -		$+ \perp$					\rightarrow		100
		/ / \							
40	70 %	/]		\				80
40	- 11	$\perp I /$			$\overline{}$				Τ∾
							\Rightarrow	\downarrow	
30	60 %			eq	7	1	1		L 60
			<	\ <u> </u>	_	` >	1		'
20	-197 <i>1111111</i>	<u> </u>	\rightarrow			×	-		40
		$\overline{}$							
H									١
10				_					20
			~						
0									Lο
~ 	10	20 3	0 40	5	0	60	70	Q [m³/h]	_ ·
P kW]									NPS
									[m
20 -						_	+		20
					P1 (m	otor+fre	q.conver	ter)	
15							<u>'</u>		15
15								P2	† '°
10						-			10
		_			_				
_		1							-5
5-									
5-									
5									Ĺ。



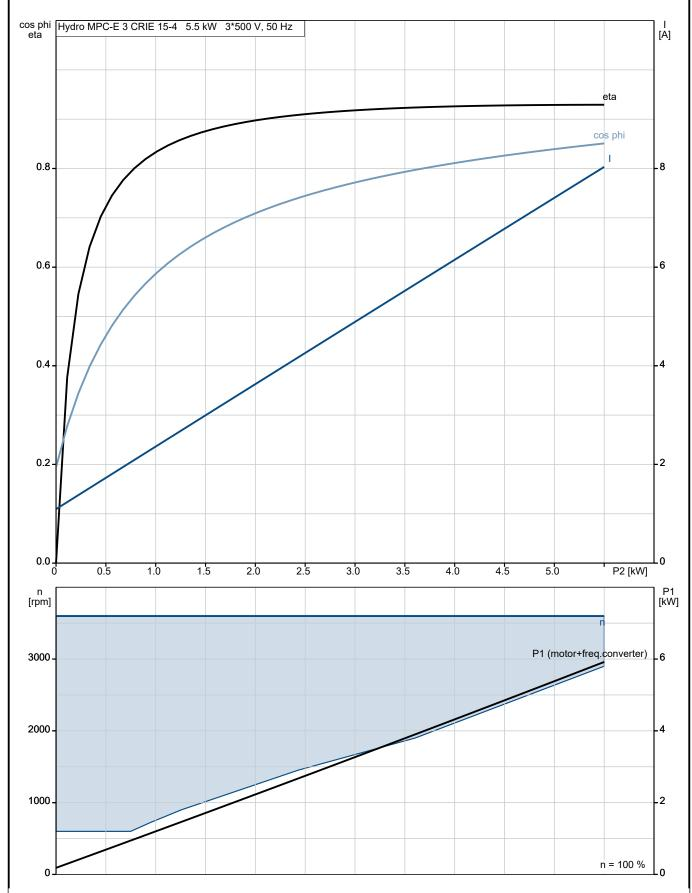






Date: 07/11/2022

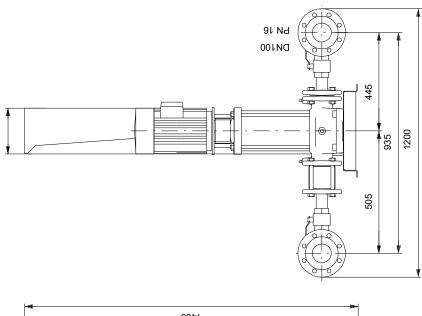
99257346 Hydro MPC-E 3 CRIE 15-4

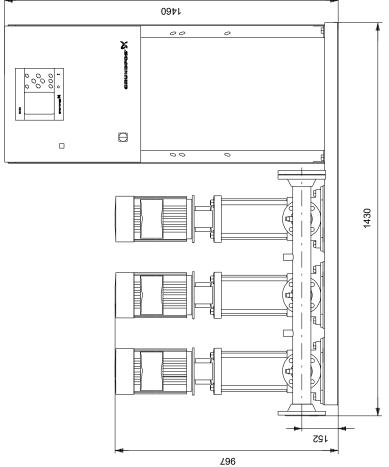




Date: 07/11/2022

99257346 Hydro MPC-E 3 CRIE 15-4



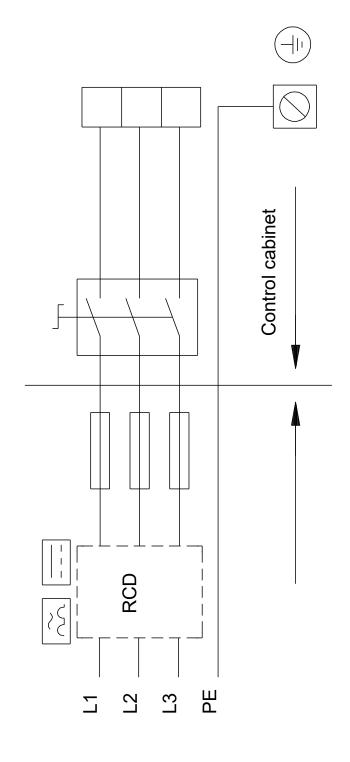


Note! All units are in [mm] unless others are stated. Disclaimer: This simplified dimensional drawing does not show all details.



Date: 07/11/2022

99257346 Hydro MPC-E 3 CRIE 15-4



Note! All units are in [mm] unless others are stated.



Date: 07/11/2022

Order Data:

Position	Your pos.	Product name		Product No	Total
	•	Hydro MPC-E 3 CRIE 15-4	1		Price on
					request