Qty. | Description

1

NBE 65-160/135 AAF2AESBQQEFWA



Note! Product picture may differ from actual product

Product No.: 98920991

Non-self-priming, single-stage, centrifugal volute pump designed according to ISO 5199 with dimensions and rated performance according to EN 733 (10 bar).

Flanges are PN 16 with dimensions according to EN 1092-2. The pump has an axial suction port, radial discharge port, horizontal shaft and a back pull-out design enabling removal of the motor, motor stool, cover and impeller without disturbing the pump housing or pipework.

The unbalanced rubber bellows seal is according to DIN EN 12756.

The pump is close-coupled to a fan-cooled, permanent-magnet synchronous motor.

The motor includes a frequency converter and PI controller in the motor terminal box. This enables continuously variable control of the motor speed, which again enables adaptation of the performance to a given requirement.

The product's minimum efficiency index (MEI) is greater or equal to 0.70. This is by the Commission Regulation (EU) considered as an indicative benchmark for best-performing water pump available on the market as from 1 January 2013.

An external sensor can be connected if controlled pump operation is required for flow, differential pressure or temperature control.

The operating panel on the motor terminal box features a four-inch TFT display, push-buttons and the Grundfos Eye indicator.

The display gives an intuitive and user-friendly interface to all functions.

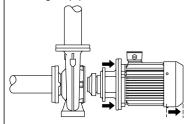
The push-buttons are used to navigate through the menu structure to access pump and performance data on site and enable setting of required setpoint as well as setting of pump to "Min." or "Max." operation or to "Stop".

The Grundfos Eye indicator on the operating panel provides visual indication of pump status:

- "Power on": Motor is running (rotating green indicator lights) or not running (permanently green indicator lights)
- "Warning": Motor is still running (rotating yellow indicator lights) or has stopped (permanently yellow indicator lights)
- "Alarm": Motor has stopped (flashing red indicator lights).

Communication with the pump is also possible by means of Grundfos GO Remote (accessory). The remote control enables further settings as well as reading out of a number of parameters such as "Actual value", "Speed", "Power input" and total "Power consumption".

The back pull-out design means that the pump can be serviced by a single person without disturbing the pump housing or pipes.



Cast-iron parts have an epoxy-based coating made in a cathodic electro-deposition (CED) process. CED is a high-quality dip-painting process where an electrical field around the products ensures deposition of paint particles as a thin, well-controlled layer on the surface.

Pump

Motor stool and pump cover are made of cast iron (EN-GJL-250). Coupling guards are fitted to the motor stool. The pump is fitted with an unbalanced rubber bellows seal with torque transmission across the spring and around the bellows. Due to the bellows, the seal does not wear the shaft, and the axial movement is not prevented by deposits on the shaft.

Seal faces:

- Rotating seal ring material: silicon carbide (SiC)
- Stationary seat material: silicon carbide (SiC)

Qtv. Description

This material pairing is used where higher corrosion resistance is required. The high hardness of this material pairing offers good resistance against abrasive particles.

Secondary seal material: EPDM (ethylene-propylene rubber)

EPDM has excellent resistance to hot water. EPDM is not suitable for mineral oils.

The pump housing has feet.

Motor

The motor is a totally enclosed, fan-cooled motor with principal dimensions to IEC and DIN standards. Electrical tolerances comply with IEC 60034.

The motor efficiency is classified as IE5 in accordance with IEC 60034-30-2.

The motor requires no external motor protection. The motor control unit incorporates protection against slow- and quick-rising temperatures, e.g. constant overload and stalled conditions.

The terminal box holds terminals for these connections:

- one dedicated digital input
- two analog inputs, 0(4)-20 mA, 0-5 V, 0-10 V, 0.5 3.5 V
- 5 V voltage supply to potentiometer and sensor
- one configurable digital input or open-collector output
- Grundfos Digital Sensor input and output
- 24 V voltage supply for sensors
- two signal-relay outputs (potential-free contacts)
- **GENIbus** connection
- interface for Grundfos CIM fieldbus module.

Further product details

Cast-iron parts have an epoxy-based coating made in a cathodic electro-deposition (CED) process. CED is a high-quality dip-painting process where an electrical field around the products ensures deposition of paint particles as a thin, well-controlled layer on the surface.

Technical data

Controls:

Frequency converter: Built-in Pressure sensor:

Liquid:

Pumped liquid: Water Liquid temperature range: -25 .. 120 °C Selected liquid temperature: 20 °C Density: 998.2 kg/m3

Technical:

Pump speed on which pump data are based: 1450 rpm

Rated flow: 45.7 m³/h Rated head: 4.5 m Actual impeller diameter: 135 mm Nominal impeller diameter: 160 Shaft seal arrangement: Single Code for shaft seal: **BQQE**

ISO9906:2012 3B2 Curve tolerance:

Bearing design: Standard

Materials:

Cast iron Pump housing:

EN-GJL-250 ASTM class 35

Wear ring: Brass Impeller: Cast iron EN-GJL-200

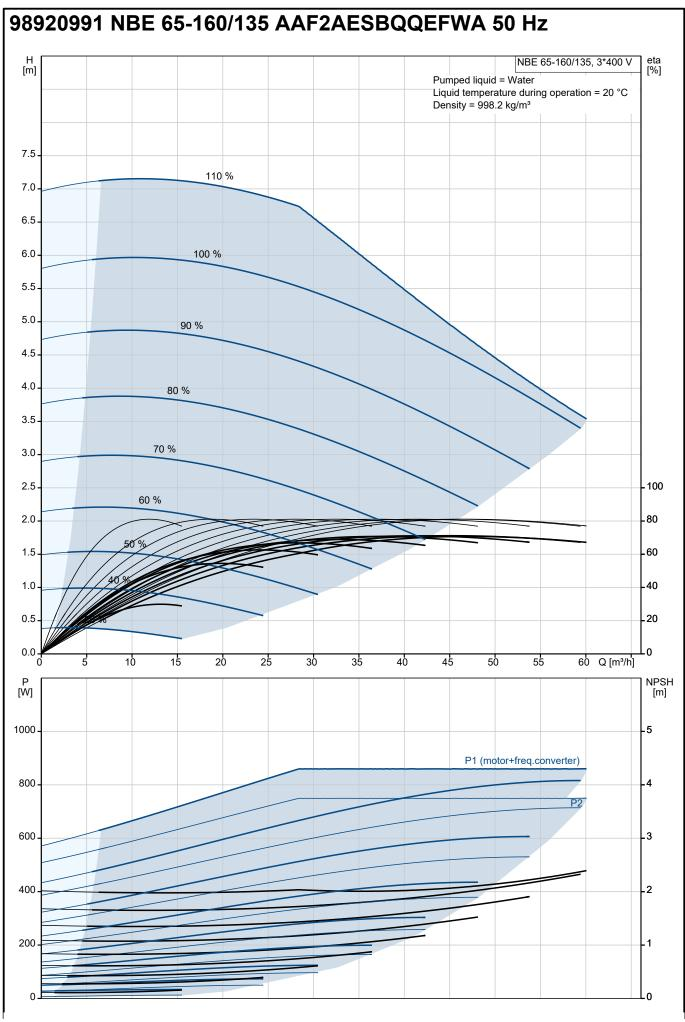
ASTM class 30

Internal pump house coating: CFD

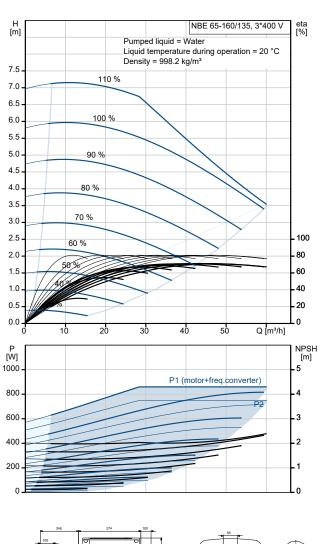
Shaft: Stainless steel

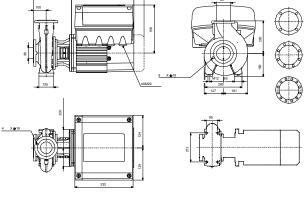
EN 1.4301 **AISI 304**

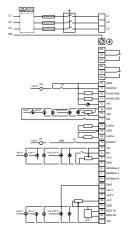
Description Qty. Installation: Range of ambient temperature: -20 .. 50 °C Maximum operating pressure: 16 bar Pipe connection standard: EN 1092-2 **DN 80** Size of inlet connection: DN 65 Size of outlet connection: PN 16 Pressure rating for connection: Bearing lubrication: Grease Pump housing with feet: Yes Support block (Yes/No): Ν Electrical data: IE Efficiency class: IE5 Rated power - P2: 0.75 kW Mains frequency: 50 Hz Rated voltage: 3 x 380-500 V Rated current: 1.70-1.50 A 0.83-0.71 Cos phi - power factor: Rated speed: 180-2000 rpm Efficiency: 86.7% Motor efficiency at full load: 86.7 % Number of poles: 4 Enclosure class (IEC 34-5): IP55 Insulation class (IEC 85): F Motor No: 99305833 Bearing insulation type N-end: STEEL BEARING Others: Minimum efficiency index, MEI ≥: 0.70 Net weight: 47 kg Gross weight: 64 kg Shipping volume: 0.315 m³ Danish VVS No.: 386103161 Country of origin: HU Custom tariff no.: 84137051



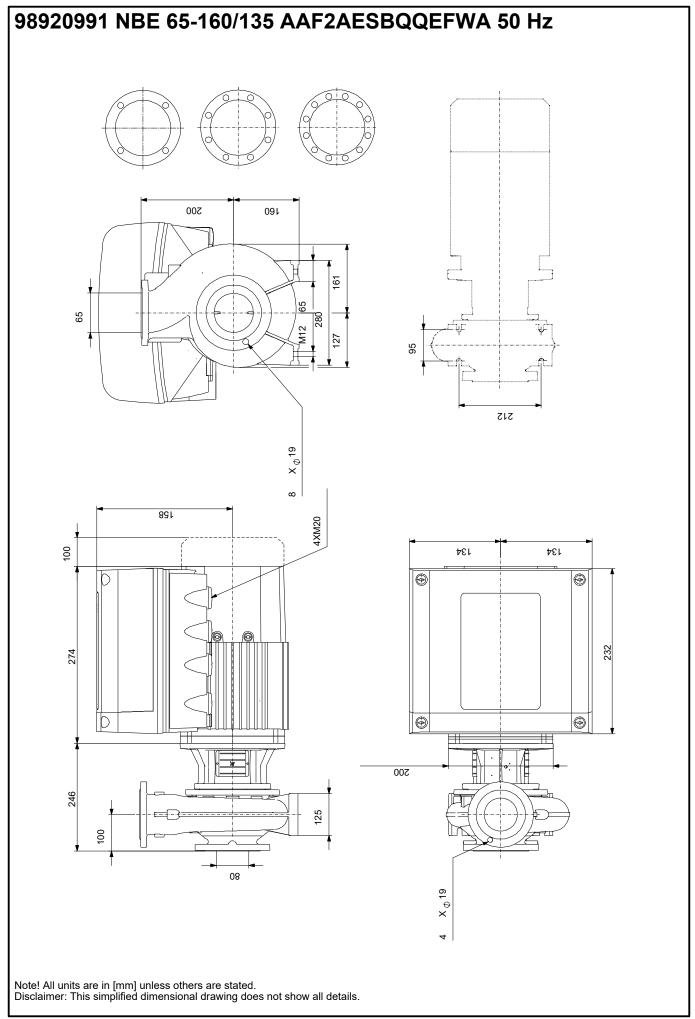
Description	Value
General information:	NBE 65-160/135
Product name:	AAF2AESBQQEFWA
Product No:	98920991
EAN number:	5712603603599
echnical:	
Pump speed on which pump data are based:	1450 rpm
Rated flow:	45.7 m³/h
Rated head:	4.5 m
Actual impeller diameter:	135 mm
Nominal impeller diameter:	160
Shaft seal arrangement:	Single
Shaft diameter:	24 mm
Code for shaft seal:	BQQE
Curve tolerance:	ISO9906:2012 3B2
Pump version:	Α
Bearing design:	Standard
Materials:	
Pump housing:	Cast iron
Pump housing:	EN-GJL-250
Pump housing:	ASTM class 35
Wear ring:	Brass
mpeller:	Cast iron
mpeller:	EN-GJL-200
mpeller:	ASTM class 30
nternal pump house coating:	CED
Material code:	Α
Code for rubber:	E
Shaft:	Stainless steel
Shaft:	EN 1.4301
Shaft:	AISI 304
nstallation:	
Range of ambient temperature:	-20 50 °C
Maximum operating pressure:	16 bar
Pipe connection standard:	EN 1092-2
Size of inlet connection:	DN 80
Size of outlet connection:	DN 65
Pressure rating for connection:	PN 16
Bearing lubrication:	Grease
Pump housing with feet:	Yes
Support block (Yes/No):	N
Connect code:	F2
Liquid:	
Pumped liquid:	Water
	-25 120 °C
iquid temperature range:	
	20 °C
Selected liquid temperature:	20 °C 998.2 kg/m³
Selected liquid temperature: Density:	
Selected liquid temperature: Density: Electrical data:	
Selected liquid temperature: Density: Electrical data: E Efficiency class:	998.2 kg/m³
Selected liquid temperature: Density: Electrical data: E Efficiency class: Rated power - P2:	998.2 kg/m³
Selected liquid temperature: Density: Electrical data: E Efficiency class: Rated power - P2: Mains frequency:	998.2 kg/m³ IE5 0.75 kW
Selected liquid temperature: Density: Electrical data: E Efficiency class: Rated power - P2: Mains frequency: Rated voltage:	998.2 kg/m³ IE5 0.75 kW 50 Hz
Selected liquid temperature: Density: Electrical data: E Efficiency class: Rated power - P2: Mains frequency: Rated voltage: Rated current:	998.2 kg/m³ IE5 0.75 kW 50 Hz 3 x 380-500 V
Selected liquid temperature: Density: Electrical data: E Efficiency class: Rated power - P2: Mains frequency: Rated voltage: Rated current: Cos phi - power factor:	998.2 kg/m³ IE5 0.75 kW 50 Hz 3 x 380-500 V 1.70-1.50 A
Selected liquid temperature: Density: Electrical data: E Efficiency class: Rated power - P2: Mains frequency: Rated voltage: Rated current: Cos phi - power factor: Rated speed:	998.2 kg/m³ IE5 0.75 kW 50 Hz 3 x 380-500 V 1.70-1.50 A 0.83-0.71
Selected liquid temperature: Density: Electrical data: E Efficiency class: Rated power - P2: Mains frequency: Rated voltage: Rated current: Cos phi - power factor: Rated speed: Efficiency:	998.2 kg/m³ IE5 0.75 kW 50 Hz 3 x 380-500 V 1.70-1.50 A 0.83-0.71 180-2000 rpm 86.7%
Selected liquid temperature: Density: Electrical data: E Efficiency class: Rated power - P2: Mains frequency: Rated voltage: Rated current: Cos phi - power factor: Rated speed: Efficiency: Motor efficiency at full load:	998.2 kg/m³ IE5 0.75 kW 50 Hz 3 x 380-500 V 1.70-1.50 A 0.83-0.71 180-2000 rpm
Selected liquid temperature: Density: Electrical data: E Efficiency class: Rated power - P2: Mains frequency: Rated voltage: Rated current: Cos phi - power factor: Rated speed: Efficiency: Motor efficiency at full load: Number of poles:	998.2 kg/m³ IE5 0.75 kW 50 Hz 3 x 380-500 V 1.70-1.50 A 0.83-0.71 180-2000 rpm 86.7% 86.7%
Liquid temperature range: Selected liquid temperature: Density: Electrical data: IE Efficiency class: Rated power - P2: Mains frequency: Rated voltage: Rated current: Cos phi - power factor: Rated speed: Efficiency: Motor efficiency at full load: Number of poles: Enclosure class (IEC 34-5): Insulation class (IEC 85):	998.2 kg/m³ IE5 0.75 kW 50 Hz 3 x 380-500 V 1.70-1.50 A 0.83-0.71 180-2000 rpm 86.7% 86.7 % 4 IP55
Selected liquid temperature: Density: Electrical data: E Efficiency class: Rated power - P2: Mains frequency: Rated voltage: Rated current: Cos phi - power factor: Rated speed: Efficiency: Motor efficiency at full load: Number of poles: Enclosure class (IEC 34-5): Insulation class (IEC 85):	998.2 kg/m³ IE5 0.75 kW 50 Hz 3 x 380-500 V 1.70-1.50 A 0.83-0.71 180-2000 rpm 86.7% 86.7 % 4 IP55 F
Selected liquid temperature: Density: Electrical data: E Efficiency class: Rated power - P2: Mains frequency: Rated voltage: Rated current: Cos phi - power factor: Rated speed: Efficiency: Motor efficiency at full load: Number of poles: Enclosure class (IEC 34-5):	998.2 kg/m³ IE5 0.75 kW 50 Hz 3 x 380-500 V 1.70-1.50 A 0.83-0.71 180-2000 rpm 86.7% 86.7 % 4 IP55







Description	Value
Bearing insulation type N-end:	STEEL BEARING
Controls:	
Control panel:	HMI300 - Graphical
Function Module:	FM300 - Advanced
Frequency converter:	Built-in
Pressure sensor:	N
Others:	
Minimum efficiency index, MEI ≥:	0.70
Net weight:	47 kg
Gross weight:	64 kg
Shipping volume:	0.315 m³
Danish VVS No.:	386103161
Country of origin:	HU
Custom tariff no.:	84137051



98920991 NBE 65-160/135 AAF2AESBQQEFWA 50 Hz L1 L2 L2 PΕ NC C1 NO NC C2 NO GND 18 DI4/OC2 Pt100/1000 Pt100/1000 17 12 AO GND AI3 DI2 LiqTec GND 20 22 LiqTec +24 V* OC GND DI3/OC1 10 AI1 +24 V*/5 V* +24 V* 2 DI1 5 +5 V 6 GENIbus A **GENIbus** Y GENIbus B GND +24 V 15 +24 V 26 +5 V GND GDS TX 24 GDS RX +5 V* Al2 Note! All units are in [mm] unless others are stated.

Order Data:						
Position	Your pos.		Amount	Product No	Total	
		NBE 65-160/135	1	98920991	Price on request	
					request	
	1	I		<u> </u>		