Qty. | Description

1

NK 100-315/284 AA2F2AESBQQE2W1



Note! Product picture may differ from actual product

Product No.: 98972891

Non-self-priming, single-stage, centrifugal pump designed according to ISO 5199 with dimensions and rated performance according to EN 733. Flanges are PN 16 with dimensions according to EN 1092-2. The pump has an axial suction port, a radial discharge port and horizontal shaft. It is of the back pull-out design enabling removal of the coupling, bearing bracket and impeller without disturbing the motor, pump housing or pipework.

The unbalanced rubber bellows seal is according to DIN EN 12756.

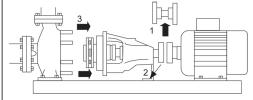
The pump is fitted with a foot-mounted, fan-cooled asynchronous motor. Pump and motor are mounted on a common base frame.

Pump and motor are mounted on a common steel base frame in accordance with ISO 3661.

The back pull-out design together with a spacer coupling makes it possible to service the pump without dismantling the pump housing and motor from the base frame.

This saves realignment of pump and motor after service.

- 1) Remove coupling.
- 2) Remove the bolts in the bearing bracket support foot.
- 3) Remove the bearing bracket from the pump housing.



Pump

The pump is fitted with an unbalanced rubber bellows seal with torque transmission across the spring and around the bellows. Due to the bellows, the seal does not wear the shaft, and the axial movement is not prevented by deposits on the shaft

{IMG Filename: GRALON_NB-NK-G_SHAFTSEAL_Bxxx.gif }

Seal faces:

- · Rotating seal ring material: silicon carbide (SiC)
- Stationary seat material: silicon carbide (SiC)

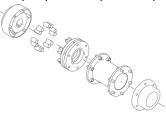
This material pairing is used where higher corrosion resistance is required. The high hardness of this material pairing offers good resistance against abrasive particles.

Secondary seal material: EPDM (ethylene-propylene rubber)

EPDM has excellent resistance to hot water. EPDM is not suitable for mineral oils.

The shaft is made of stainless steel and has a diameter of 32 mm where the coupling is mounted.

The pump uses a spacer coupling between the pump and motor shaft.



The base frame is prepared for grouting. Grouting improves the contact of the base frame with the foundation and stiffens the base frame construction. This changes the vibration level.

Grouting is mandatory for all base frame types for all 2-pole pumps equal to and above 55 kW to fulfill the max vibration level requirements stated in standards. For other pump motor combinations grouting of the base frame is optional.

Qty. | Description

1 Motor

The motor is a totally enclosed, fan-cooled motor with principal dimensions to IEC and DIN standards. Electrical tolerances comply with IEC 60034.

The motor efficiency is classified as IE3 in accordance with IEC 60034-30-1.

The motor has thermistors (PTC sensors) in the windings in accordance with DIN 44081/DIN 44082. The protection reacts to both slow- and quick-rising temperatures, e.g. constant overload and stalled conditions.

Thermal switches must be connected to an external control circuit in a way which ensures that the automatic reset cannot cause accidents. The motors must be connected to a motor-protective circuit breaker according to local regulations.

A variable speed drive makes adjustment of pump performance to any duty point possible. If the motor is to be connected to a variable speed drive, the pump must be ordered with an electrically insulated motor bearing.

Further product details

Cast-iron parts have an epoxy-based coating made in a cathodic electro-deposition (CED) process. CED is a high-quality dip-painting process where an electrical field around the products ensures deposition of paint particles as a thin, well-controlled layer on the surface.

Technical data

Controls:

Frequency converter: NONE Pressure sensor: N

Liquid:

Pumped liquid: Water
Liquid temperature range: -25 .. 120 °C
Selected liquid temperature: 20 °C
Density: 998.2 kg/m³

Technical:

Pump speed on which pump data are based: 2982 rpm

Rated flow: 320 m³/h

Pump with motor (Yes/No): Y

Rated head: 101.5 m
Actual impeller diameter: 284 mm
Nominal impeller diameter: 315
Code for shaft seal: BQQE
Mechanical seal type: Single

Curve tolerance: ISO9906:2012 3B

Bearing design: Standard

Materials:

Pump housing: Cast iron

EN-GJL-250 ASTM class 35

Wear ring: Brass
Impeller: Cast iron
EN-GJL-200

ASTM class 30

Internal pump house coating: CED

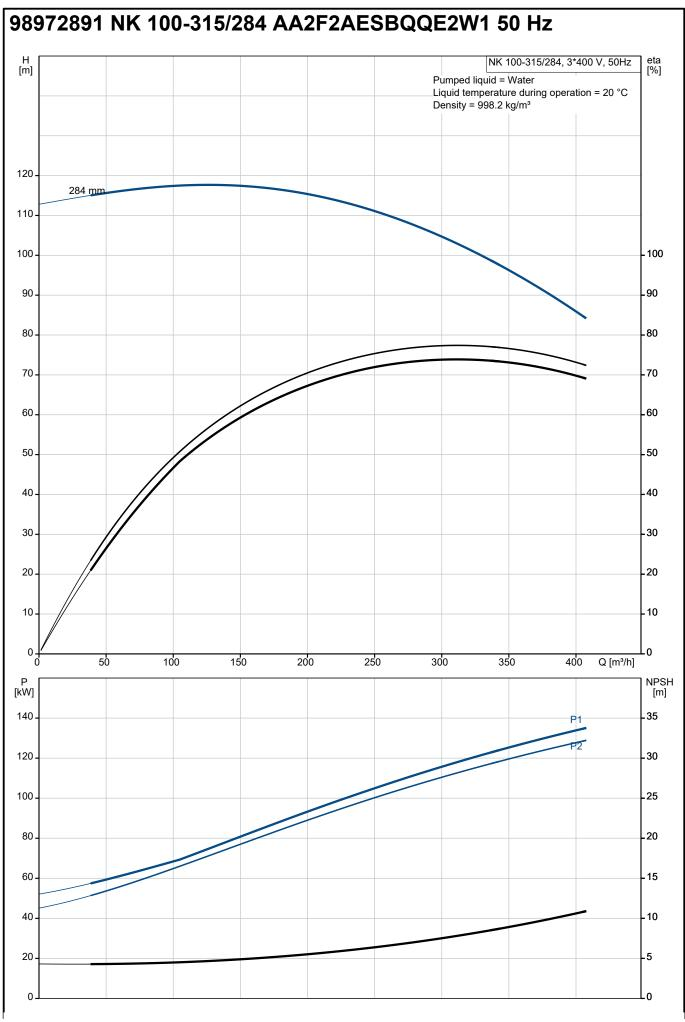
Shaft: Stainless steel

EN 1.4301 AISI 304

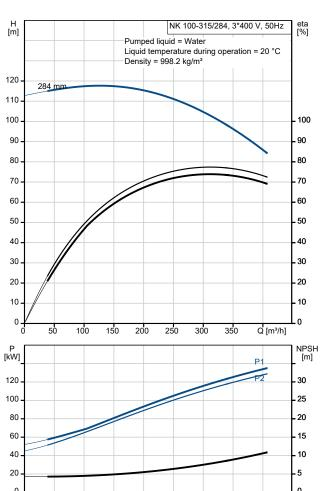
Installation:

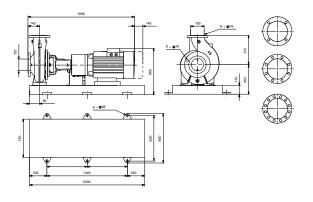
t max amb: 55 °C Maximum operating pressure: 16 bar Pipe connection standard: EN 1092-2 Type of inlet connection: DIN Type of outlet connection: DIN Size of inlet connection: DN 125 Size of outlet connection: **DN 100** Pressure rating for connection: PN 16

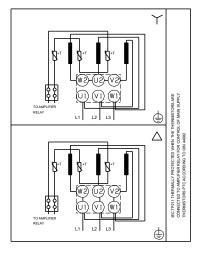
Description Coupling type: Flexible w/spacer EN/ISO Base frame design: Code for base frame: 10 Grouting (Yes/No): Υ Electrical data: Motor type: **SIEMENS** IE Efficiency class: IE3 Rated power - P2: 132 kW Mains frequency: 50 Hz Rated voltage: 3 x 380-420D/660-725Y V Rated current: 220/127 A Starting current: 720-720 % Cos phi - power factor: 0.91 Rated speed: 2982 rpm Efficiency: IE3 95,4% Motor efficiency at full load: 95.4-95.4 % Motor efficiency at 3/4 load: 95.5-95.5 % Motor efficiency at 1/2 load: 95.2-95.2 % Number of poles: 2 Enclosure class (IEC 34-5): IP55 Insulation class (IEC 85): Motor No: 98943383 Bearing insulation type N-end: STEEL BEARING Others: Minimum efficiency index, MEI ≥: 0.56 Net weight: 1360 kg Gross weight: 1460 kg Shipping volume: 2.96 m³ Country of origin: HU Custom tariff no.: 84137059



Description Constal information:	Value		
General information:	NIZ 100 245/204		
Product name:	NK 100-315/284 AA2F2AESBQQE2W1		
Product No:	98972891		
AN number:	5712604494233		
echnical:			
Pump speed on which pump data re based:	2982 rpm		
Rated flow:	320 m³/h		
Pump with motor (Yes/No):	Υ		
Rated head:	101.5 m		
Actual impeller diameter:	284 mm		
Nominal impeller diameter:	315		
Shaft diameter:	32 mm		
Code for shaft seal:	BQQE		
Mechanical seal type:	Single		
Curve tolerance:	ISO9906:2012 3B		
Pump version:	A2		
Bearing design:	Standard		
Materials:	Coot iron		
Pump housing:	Cast iron		
Pump housing:	EN-GJL-250 ASTM class 35		
Pump housing:			
Wear ring:	Brass Cast iron		
mpeller:	EN-GJL-200		
mpeller: mpeller:	ASTM class 30		
nternal pump house coating:	CED		
nternal pump nouse coating: Material code:	A		
viaterial code: Code for rubber:	F		
Shaft:	Stainless steel		
Shaft:	EN 1.4301		
Shaft:	AISI 304		
nstallation:	, ,,,,,,,,,,,,,,,,,,,,,,,,,,,,,,,,,,,,,		
max amb:	55 °C		
Maximum operating pressure:	16 bar		
Pipe connection standard:	EN 1092-2		
Type of inlet connection:	DIN		
Type of outlet connection:	DIN		
Size of inlet connection:	DN 125		
Size of outlet connection:	DN 100		
Pressure rating for connection:	PN 16		
Coupling type:	Flexible w/spacer		
Base frame design:	EN/ISO		
Code for base frame:	10		
Grouting (Yes/No):	Υ		
Connect code:	F		
iquid:			
Pumped liquid:	Water		
iquid temperature range:	-25 120 °C		
Selected liquid temperature:	20 °C		
Density:	998.2 kg/m³		
Electrical data:			
Motor type:	SIEMENS		
E Efficiency class:	IE3		
Rated power - P2:	132 kW		
Mains frequency:	50 Hz		
Rated voltage:	3 x 380-420D/660-725Y V		
Rated current:	220/127 A		
Starting current:	720-720 %		
Cos phi - power factor:	0.91		
5 - 4 - J J	2982 rpm		
Rated speed:	2002 · p		
Rated speed: Efficiency: Motor efficiency at full load:	IE3 95,4%		



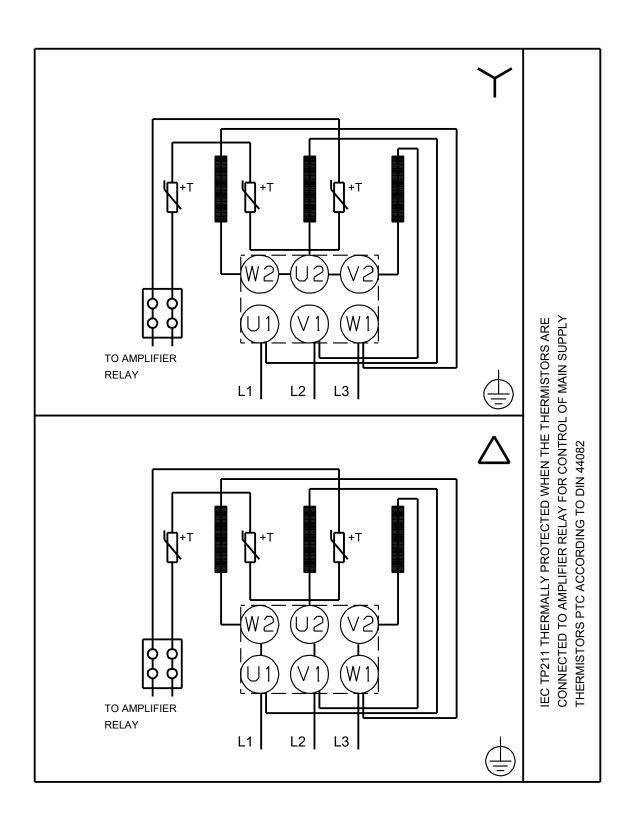




Description	Value
Motor efficiency at 3/4 load:	95.5-95.5 %
Motor efficiency at 1/2 load:	95.2-95.2 %
Number of poles:	2
Enclosure class (IEC 34-5):	IP55
Insulation class (IEC 85):	F
Built-in motor protection:	PTC
Motor No:	98943383
Bearing insulation type N-end:	STEEL BEARING
Controls:	
Frequency converter:	NONE
Pressure sensor:	N
Others:	
Minimum efficiency index, MEI ≥:	0.56
Net weight:	1360 kg
Gross weight:	1460 kg
Shipping volume:	2.96 m³
Country of origin:	HU
Custom tariff no.:	84137059

98972891 NK 100-315/284 AA2F2AESBQQE2W1 50 Hz 8 × $_{\oplus}$ 19 Note! All units are in [mm] unless others are stated. Disclaimer: This simplified dimensional drawing does not show all details.

98972891 NK 100-315/284 AA2F2AESBQQE2W1 50 Hz



Note! All units are in [mm] unless others are stated.

Order Data:						
Position	Your pos.		Amount	Product No	Total	
		NK 100-315/284	1	98972891	Price on request	
					request	