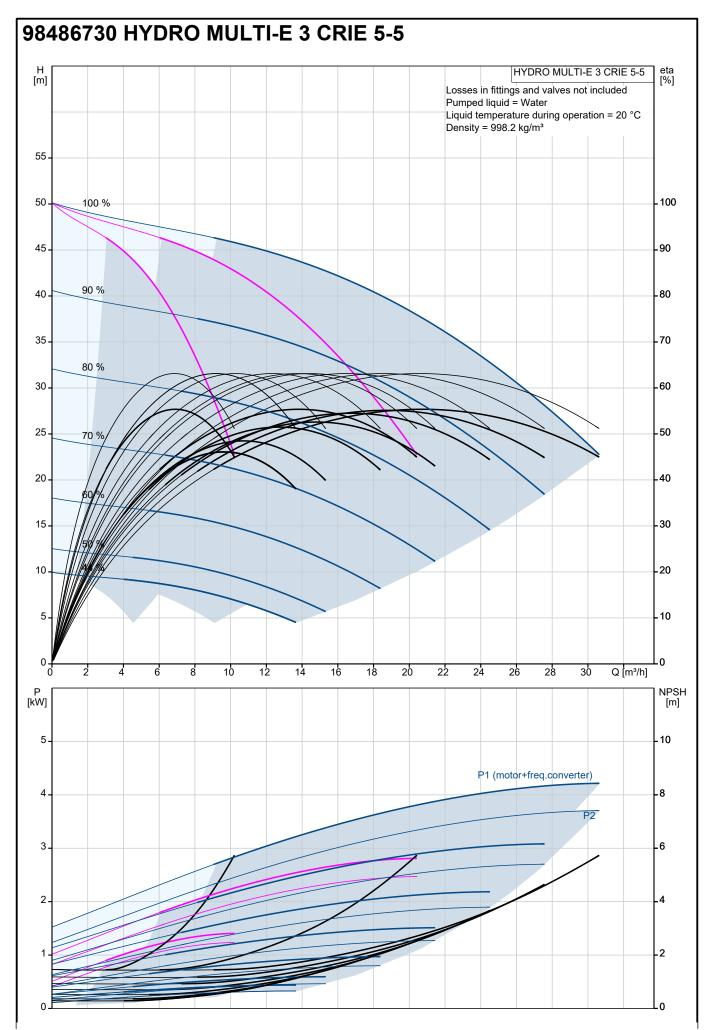
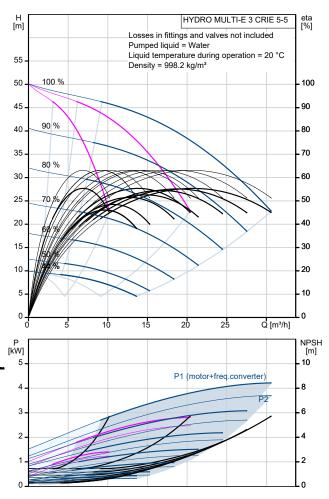
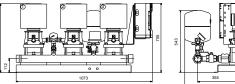
| Otv | Description | | | | |
|------|--|--|--|--|--|
| Qty. | | | | | |
| 1 | HYDRO MULTI-E 3 CRIE 5-5 | | | | |
| | | | | | |
| | | | | | |
| | | | | | |
| | | | | | |
| | | | | | |
| | | | | | |
| | | | | | |
| | | | | | |
| | Note! Product picture may differ from actual product | | | | |
| | Product No.: 98486730 | | | | |
| | GRUNDFOS Hydro Multi-E booster sets are designed for the transfer and pressure boosting of clean water in | | | | |
| | waterworks, blocks of flats, hotels, industry, hospitals, schools, etc. | | | | |
| | GRUNDFOS Hydro Multi-E booster set consists of 2 to 4 CRIE pumps coupled in parallel and mounted on a common | | | | |
| | base frame provided with all the necessary fittings. | | | | |
| | Hydro Multi-E is mounted on a common base frame made of stainless steel (DIN WNr. 1.4301). | | | | |
| | On the suction side are fitted a suction manifold (DIN WNr. | | | | |
| | 1.4401 or DIN WNr. | | | | |
| | 1.4571), a pressure switch mounted on a drainable valve and an isolating valve. | | | | |
| | On the discharge side of the pumps are fitted a non-return valve, an isolating valve, a pressure gauge, two pressure transmitters mounted on a drainable valve a diaphragm tank and a stainless steel discharge manifold (DIN WNr. | | | | |
| | transmitters mounted on a tranable valve a traphragm tank and a stamess steel discharge mannou (Dha wMr. | | | | |
| | 1.4401 or DIN WNr. | | | | |
| | 1.4571). | | | | |
| | The Hydro Multi-E is fitted with an on/off-switch for the supply voltage. | | | | |
| | The Hydro Multi-E is designed for maintaining a constant pressure regardless of flow changes and fluctuation. | | | | |
| | | | | | |
| | The internal PI-controller regulates the number of running pumps and the speed of the pumps according to the | | | | |
| | required flow. | | | | |
| | The system can be operated directly on the panel of any of the pumps or via Grundfos GO (available as accessory | | | | |
| | | | | | |
| | | | | | |
| | Besides the system features: 2 Digital outputs | | | | |
| | 2 Digital outputs 2 Digital inputs (one used for dry run protection) | | | | |
| | 2 Analogue inputs (one used for discharge pressure sensor) | | | | |
| | Multi-Master functionality | | | | |
| | 2 Limit functions | | | | |
| | Set-point influence function Pipe filling function | | | | |
| | High efficient PM motors | | | | |
| | | | | | |
| | Available communication protocols: | | | | |
| | •LON | | | | |
| | •Profibus •Modbus | | | | |
| | •SMS/GSM/GPRS | | | | |
| | •GRM | | | | |
| | •BACnet | | | | |
| | •BACnet IP | | | | |
| | •Modbus TCP •PROFINET | | | | |
| | | | | | |
| | When delivered, the GRUNDFOS Hydro Multi-E booster set is factory tested and ready for operation. | | | | |
| | | | | | |
| | Liquid: | | | | |
| | Pumped liquid: Water | | | | |
| | | | | | |

| Qty. | Description | |
|------|--|---|
| 1 | Liquid temperature range: Selected liquid temperature: Density: | 5 60 °C 20 °C 998.2 kg/m³ |
| | Technical: Max flow: | 30.6 m³/h |
| | Materials: Pump housing: | Stainless steel |
| | Installation: Maximum operating pressure: Maximum permissible inlet press Flange standard: Manifold inlet: Manifold outlet: | 10 bar ure: PN 10 bar DIN ISO 7/1 R 2 R 2 |
| | Electrical data: IE Efficiency class: Power (P2) main pump: Mains frequency: Rated voltage: Phase main pump: Rated current: Start. method: Enclosure class (IEC 34-5): | IE5 1.5 kW 50 / 60 Hz 3 x 380-415 V 1 13.8 A electronically IP54 |
| | Tank: Volume of pressure tank: Diaphragm tank: | 8 I Yes |
| | Others: Net weight: Gross weight: Shipping volume: Language: Country of origin: Custom tariff no.: | 128 kg 137 kg 0.36 m ³ GB GB 84137075 |
| | | |
| | | |
| | | |
| | | |
| | | |
| | | |
| | | |

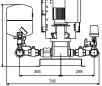


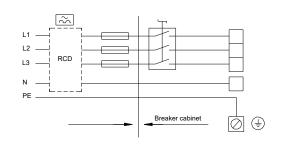
| - | | | | | | | |
|-------------------------------------|--------------------------|--|--|--|--|--|--|
| Description | Value | | | | | | |
| General information: | | | | | | | |
| Product name: | HYDRO MULTI-E 3 CRIE 5-5 | | | | | | |
| Product No: | 98486730 | | | | | | |
| EAN number: | 5711495953973 | | | | | | |
| Technical: | | | | | | | |
| Max flow: | 30.6 m³/h | | | | | | |
| Min flow system: | 0.69 m³/h | | | | | | |
| Head max: | 52 m | | | | | | |
| Pump name: | CRIE 5-5 | | | | | | |
| Number of pumps: | 3 | | | | | | |
| Materials: | | | | | | | |
| Pump housing: | Stainless steel | | | | | | |
| Manifolds: | Stainless steel | | | | | | |
| Installation: | | | | | | | |
| Maximum operating pressure: | 10 bar | | | | | | |
| Maximum permissible inlet pressure: | PN 10 bar | | | | | | |
| Flange standard: | DIN ISO 7/1 | | | | | | |
| Manifold inlet: | R 2 | | | | | | |
| Manifold outlet: | R 2 | | | | | | |
| Liquid: | | | | | | | |
| Pumped liquid: | Water | | | | | | |
| Liquid temperature range: | 5 60 °C | | | | | | |
| Selected liquid temperature: | 20 °C | | | | | | |
| Density: | 998.2 kg/m³ | | | | | | |
| Electrical data: | | | | | | | |
| IE Efficiency class: | IE5 | | | | | | |
| Power (P2) main pump: | 1.5 kW | | | | | | |
| Mains frequency: | 50 / 60 Hz | | | | | | |
| Rated voltage: | 3 x 380-415 V | | | | | | |
| Phase main pump: | 1 | | | | | | |
| Rated current: | 13.8 A | | | | | | |
| Start. method: | electronically | | | | | | |
| Enclosure class (IEC 34-5): | IP54 | | | | | | |
| Tank: | | | | | | | |
| Volume of pressure tank: | 81 | | | | | | |
| Diaphragm tank: | Yes | | | | | | |
| Others: | | | | | | | |
| Net weight: | 128 kg | | | | | | |
| Gross weight: | 137 kg | | | | | | |
| Shipping volume: | 0.36 m ³ | | | | | | |
| Language: | GB | | | | | | |
| Country of origin: | GB | | | | | | |
| Custom tariff no.: | 84137075 | | | | | | |
| | | | | | | | |

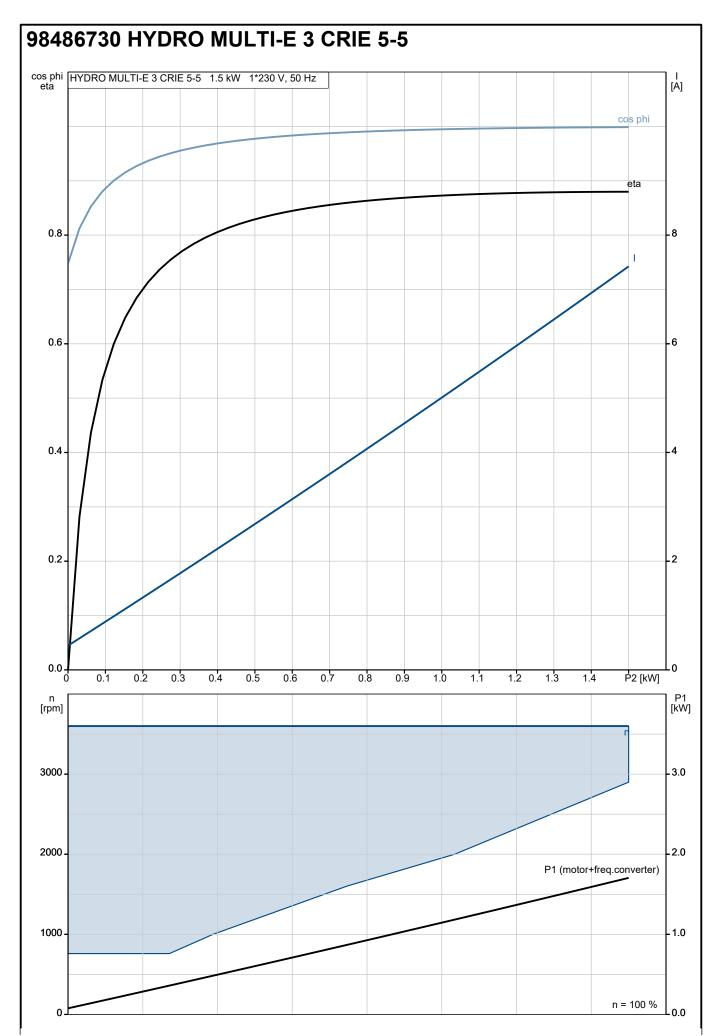




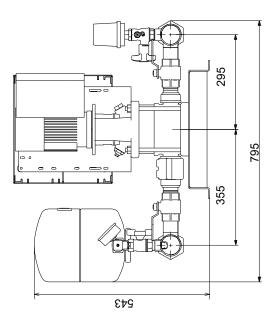
8

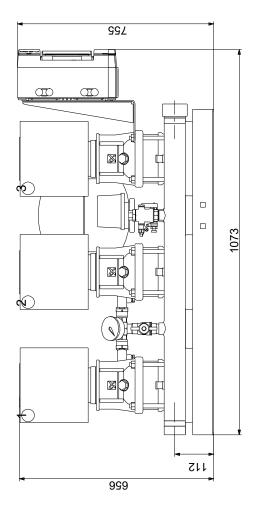




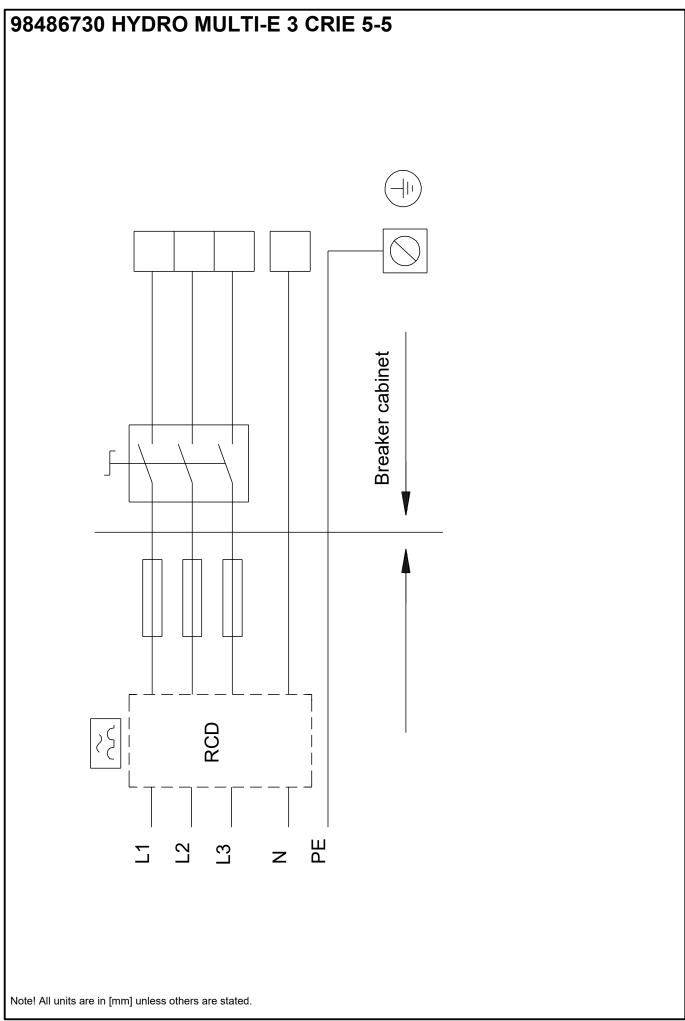


98486730 HYDRO MULTI-E 3 CRIE 5-5





Note! All units are in [mm] unless others are stated. Disclaimer: This simplified dimensional drawing does not show all details.



| Order Data: | | | | | | | | |
|-------------|-----------|--------------------------|--------|------------|--------------------|--|--|--|
| Position | Your pos. | Product name | Amount | Product No | Total | | | |
| | | HYDRO MULTI-E 3 CRIE 5-5 | 1 | | Price or reques | | | |
| | | | | | | | | |
| | | | | | | | | |
| | | | | | | | | |
| | | | | | | | | |
| | | | | | | | | |
| | | | | | | | | |
| | | | | | | | | |
| | | | | | | | | |
| | | | | | | | | |
| | | | | | | | | |
| | | | | | | | | |
| | | | | | | | | |
| | | | | | | | | |
| | | | | | | | | |
| | | | | | | | | |
| | | | | | | | | |
| | | | | | | | | |
| | | | | | | | | |
| | | | | | | | | |
| | | | | | | | | |
| | | | | | | | | |
| | | | | | | | | |
| | | | | | | | | |
| | | | | | | | | |
| | | | | | | | | |
| | | | | | | | | |
| | | | | | | | | |
| | | | | | | | | |
| | | | | | | | | |
| | | | | | | | | |
| | | | | | | | | |
| | | | | | | | | |
| | | | | | | | | |
| | | | | | | | | |
| | | | | | | | | |